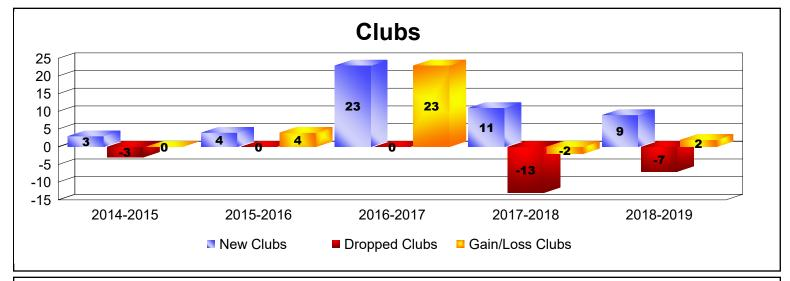
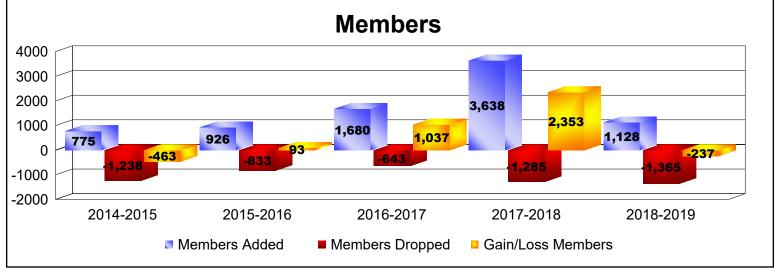
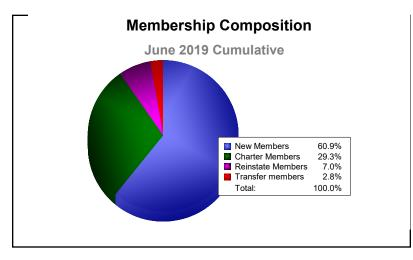
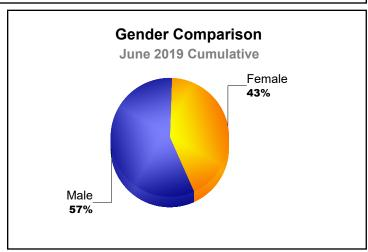
District 3234D2 As of June 2019 Cumulative

Year	New Clubs	Dropped Clubs	Gain/ Loss Clubs	New Members	Charter Members	Reinstate Members	Transfer Members	Total Member Added	Total Members Dropped	Gain/ Loss Members
2014-2015	3	-3	0	587	119	66	3	775	-1238	-463
2015-2016	4	0	4	643	164	69	50	926	-833	93
2016-2017	23	0	23	1057	546	44	33	1680	-643	1037
2017-2018	11	-13	-2	3252	264	93	29	3638	-1285	2353
2018-2019	9	-7	2	687	330	79	32	1128	-1365	-237
Average	10	-5	5	1245	285	70	29	1629	-1073	557









MBR0065 Page 1 of 1 10/23/2019 1:29:21PM